Zambia 2008 District Profile for Chililabombwe

At a glance

Grades

	1-9	10-12
Female Pupils	9,231	1,102
Male Pupils	9,317	1,060

Schools	44	4
Classrooms	346	79
Textbooks	37,073	805



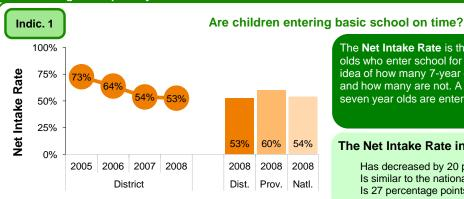
Basic School

	Goal	Actual Value
NIR		53%
NER		107%
Survival to G9		64%

Pupil-Teacher Ratio	39
Teacher Attrition Rate	35%
% Teachers Qualified	97%
Pupil-Book Ratio	2.0

ANALYSIS

Issue #1: Progress in primary school enrolment in Chililabombwe



The Net Intake Rate is the percentage of seven-year olds who enter school for the first time. It gives us an idea of how many 7-year olds are entering school and how many are not. A higher NIR means more seven year olds are entering school on time.

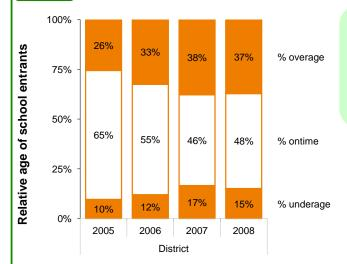
The Net Intake Rate in Chililabombwe:

Has decreased by 20 percentage points since 2005. Is similar to the national value. Is 27 percentage points below the goal of 80%.

What is observed and why is it happening?

What action is required?

Indic. 2 Of all the children who enter school for the first time, how many are the correct age?



Since 2005 in Chililabombwe:

Overage entrants have increased by 12 percentage points.

Properly aged entrants have decreased by 17 percentage points.

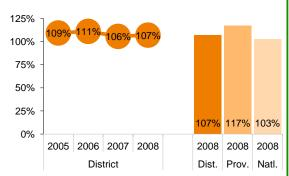
Underage entrants have increased by 5 percentage points.

What is observed and why is it happening?

This graph shows the percentage of new school entrants who are on-time (age 7), overage (older than 7) and underage (younger than 7). A high percentage of overage entrants means a lower NIR, but is acceptable because it means that older children are receiving an education. Once all the older children have been cycled through school, the percentage of overage entrants should decrease and the percentage of on time entrants should increase. If underage pupils are entering in large percentages, they are taking spaces from older pupils.

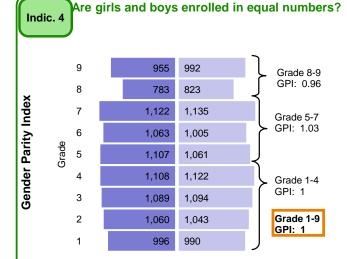
The Basic Net Enrollment Rate is the percentage of basic-aged (ages 7-15) children who are enrolled in basic school (grades 1-9). A higher Basic NER means more children are attending school at the correct age. The Net Enrollment Rate in Chililabombwe: Has decreased by 2 percentage points since 2005. Is 4 percentage points below the national average.

Is 27 percentage points above the goal of 80%.



What is observed and why is it happening?

What action is required?



The **Gender Parity Index** is the ratio of female to male pupils. A **GPI** larger than one mean there are more females than males in school. A **GPI** smaller than one means there are less females per male in school. A **GPI** of 1 is desirable because it means there is an equal number of males and females in school.

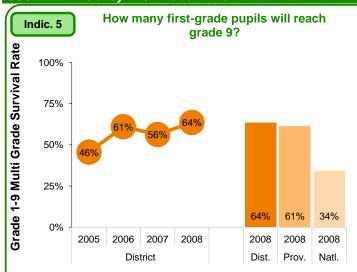
The Gender Parity Index in Chililabombwe:

Is within 0 of the national goal of 1 for grades 1-9.

Is highest in grades 5-7, with 1.03 girls per boy. Is lowest in grades 8-9, with 0.96 girls per boy.

What is observed and why is it happening?

ISSUE #2: Efficiency in Chililabombwe



What is observed and why is it happening?

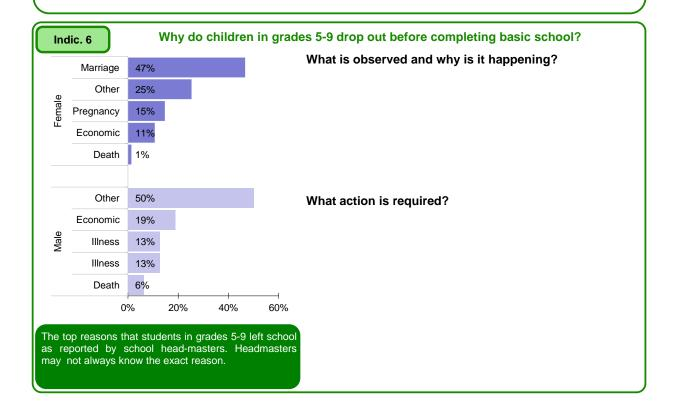
The Grade 1-9 Multi Grade Survival Rate is the percentage of pupils enrolled in grade 1 during the current school year who are expected to reach grade 9, no matter how many years It is estimated using data from a single year. A higher survival rate means more pupils are expected to reach grade 9 and less drop out.

The Grade 1-9 Multi Grade Survival Rate in Chililabombwe:

Has increased by 18 percentage points since 2005

Is 29 percentage points above the national average.

Is 16 percentage points below the goal of 80%.



Are some Grade 1 students less likely than others to reach higher grades of Basic School?

Indic.

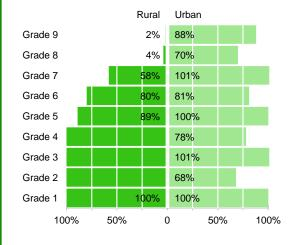
These pyramids compare the multi-grade survival rates for a grade 1 pupil from different education situations. When one group has a lower survival rate to a particular grade, pupils from that group are less likely to reach that grade.

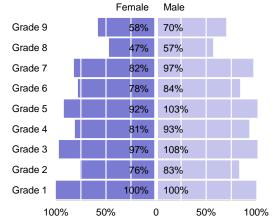
In Chililabombwe, students are less likely to stay in school through grade 9 if they are female or if they attend a rural or community school.

2% of rural school entrants will reach grade 9 as compared with 88% of urban entrants. 58% of female school entrants will reach grade 9 as compared with 70% of male entrants.

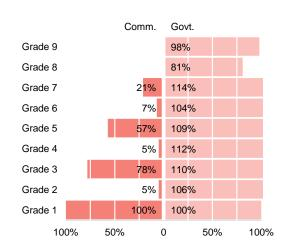
0% of community school entrants will reach grade 9 as compared with 98% of government school entrants.

What is observed and why is it happening?

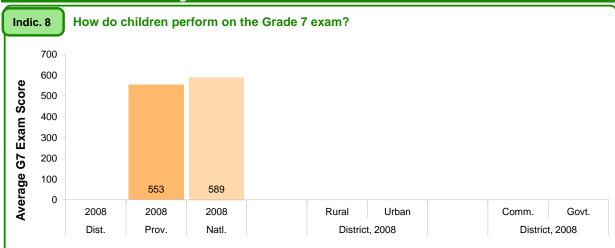








ISSUE #3: Are children learning?



The **Grade 7 Exam** is designed to measure individual students' learning levels at the end of grade 7. Exams are a common measure of learning, though critics argue that students with a high knowledge level could perform poorly if they are not good at taking tests.

Exam scores are tabulated according to wher the test is taken rather than where a pupil attends school. For example, if a community school pupil travels to a government school to take the exam, then their score is recorded as a government school score. Because of this, the Urb./Rur and Comm./Govt. scores in the graph may not reflect learning levels properly.

Not all grade 7 pupils sit for the exam, which means that exam scores may not be representative of the learning level of all grade 7 pupils. If high achieving pupils take the exam and low achieving pupils avoid it, then the average scores represent the learning level of high achievers more than that of low achievers.

The average Grade 7 exam score in Chililabombwe:

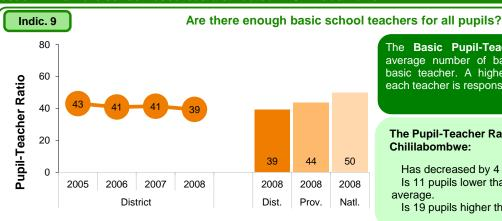
Is 589 points lower than the national average.

Is 0 points lower in rural schools than in urban schools.

Is 0 points shorter in community schools than in government schools.

What is observed and why is it happening?

Issue #4: How are school resources distributed in Chililabombwe?



The Basic Pupil-Teacher Ratio is the average number of basic pupils to each basic teacher. A higher PTR means that each teacher is responsible for more pupils.

The Pupil-Teacher Ratio in Chililabombwe:

Has decreased by 4 pupils since 2005. Is 11 pupils lower than the national average.

Is 19 pupils higher than the national goal

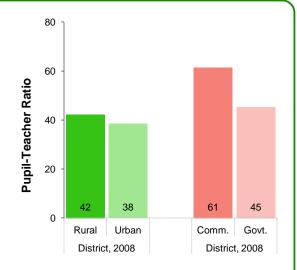
What is observed and why is it happening?

What action is required?

Indic. 10

How are basic school teachers distributed by school type?

What is observed and why is it happening?



What action is required?

Basic Pupil-Teacher Ratio by School Type:

PTR in rural schools is 4 pupils higher than PTR in urban schools.

PTR in community schools is 16 pupils higher than PTR in government schools.

Indic. 11

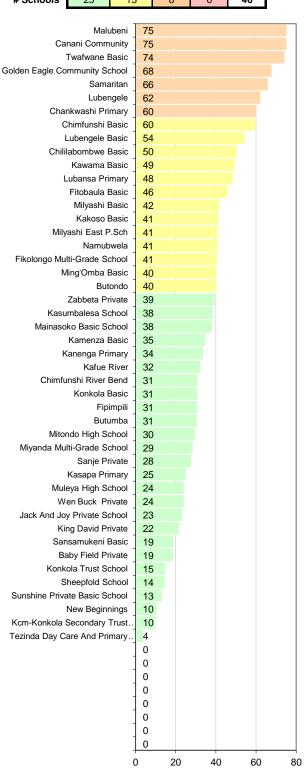
In which basic schools are pupil-teacher ratios the largest?

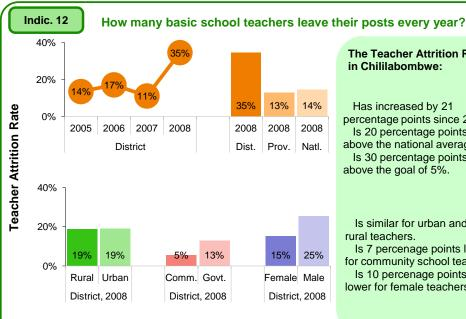
This page lists the 50 basic schools with the highest G1-G9 **pupil-teacher ratios**. The schools with the highest ratios are listed first and have the greatest need for assistance. In a school with a PTR of 60 or less, learning is possible. In a school with a PTR of more than 60, learning is difficult. In a school with a PTR of 120 or more, learning is nearly impossible. Schools with high PTR's may be in need of additional classrooms and other resources as well as teachers.

Schools with the highest Grade 1-9 PTR's

PTR <= 39 | 40-59 | 60-119 >= 120 | Total | # Schools | 25 | 13 | 8 | 0 | 46

What is observed and why is it happening?





The Teacher Attrition Rate in Chililabombwe:

Has increased by 21 percentage points since 2005. Is 20 percentage points above the national average. Is 30 percentage points above the goal of 5%.

Is similar for urban and for rural teachers.

Is 7 percenage points lower for community school teachers Is 10 percenage points lower for female teachers.

Teacher Attrition Rate is the percentage of teachers reported to have left their position in the past vear. **Teachers** may have left for another teaching post, teaching altogether.

A lower Teacher Attrition means that less teachers have left positions each year.

What is observed and why is it happening?

What action is required?

Indic. 13

The Teacher **Qualification Rate** is the percentage of teachers who are known to have a teaching degree, diploma, or certificate. If a teacher's qualification is unknown, they are counted as unqualified.

A higher **Teacher Qualification Rate** means more teachers are qualified to teach.

The Teacher Qualification Rate in Chililabombwe:

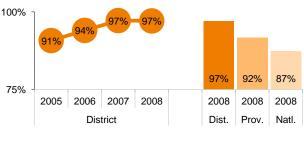
Has increased by 6 percentage points since 2005. Is similar to the national average.

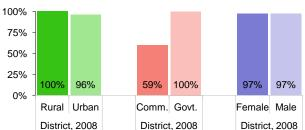
Is 17 percentage points avove the goal of 80%.

Is 4 percentage points higher for rural teachers.

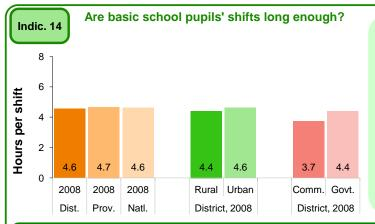
Is 40 percentage points lower for community school teachers. Is similar for male and female teachers.

Are basic school teachers qualified to teach?





What is observed and why is it happening?



The average shift duration in Chililabombwe:

Is similar to the national average.

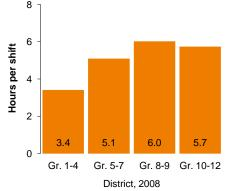
Is 0.56 hours longer than the goal of 4 hours.

Is 0.22 hours shorter in rural schools than in urban schools.

Is 0.66 hours shorter in community schools than in government schools.

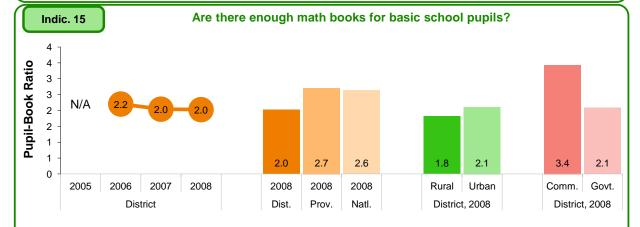
Is 0.58 hours shorter than the goal of 4 hours in grades 1-4.

Shift duration is the average number of hours out of a school day that a pupil attends school. Higher values mean pupils spend more time learning. 4-6 hours per day is recommended by the Ministry of Education. Shift duration is lower when schools use multiple shifting.



What is observed and why is it happening?

What action is required?



The **Basic Pupil-Book Ratio** is the number of primary pupils for each book. A higher **Basic PBR** means more pupils share each book. This graph uses the PBR for Math books as an indication of the PBR across all subjects. Other subjects are equally important and BPR's for these subjects are available in Ed*Assist.

What is observed and why is it happening?

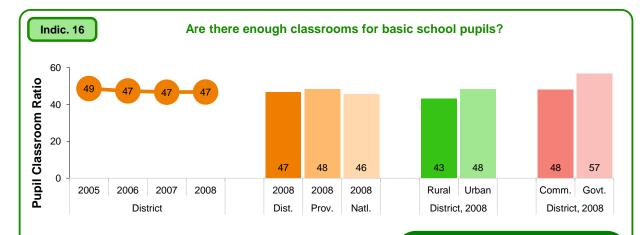
The pupil book ratio in Chililabombwe:

Is 0.6 pupils lower than the national average.

Is 1 pupils higher than the goal of 1.

Is 0.3 pupils lower in rural schools.

is 1 pupils higher in community schools.



What is observed and why is it happening?

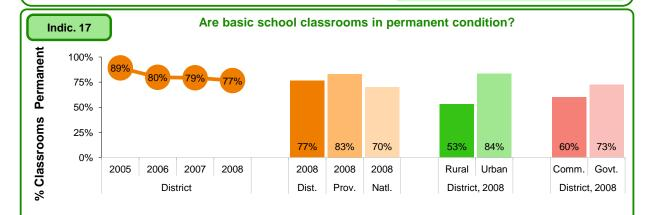
The Basic Pupil Classroom Ratio is the average number of basic pupils for each classroom. A higher Pupil Classroom Ratio means a larger number of pupils in each classroom. In schools that practice multiple shifting, the pupil-classroom ratio is not the same as the pupil class ratio.

What action is required?

The number of pupils sharing each classroom in Chililabombwe:

Is 1 pupils above the national average. Is 27 pupils above the goal of 20. 5 pupils better in rural schools than in urban schools.

9 pupils better in community schools than in government schools.



What is observed and why is it happening?

The Percentage of Classrooms in Permanent Condition is the percentage of classrooms that are reported to be permanent rather than temporary or incomplete.

What action is required?

The Percentage of classrooms in permanent condition in Chililabombwe:

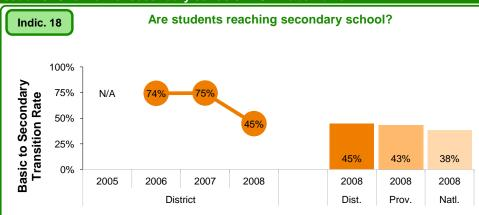
Is similar to the national average

Is 23 percentage points below the goal of

30 percenage points lower for rural schools.

13 percentage points lower for community schools.

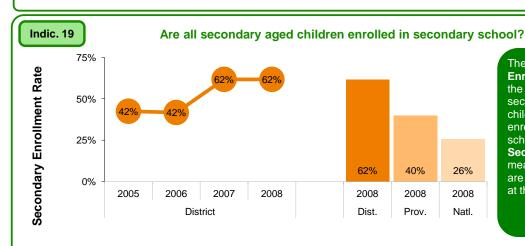
Issue #5: Overview of secondary schools in Chililabombwe



The Basic to Secondary Transition Rate is the percentage of students in the last grade of basic school (grade 9) who reach the first grade of secondary (grade 10). A higher rate means more pupils are being promoted to secondary.

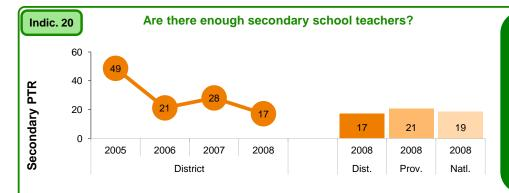
What is observed and why is it happening?

What action is required?



The Secondary Net Enrollment Rate is the percentage of secondary-aged children who are enrolled in secondary school. A higher Secondary NER means more children are attending school at the correct age.

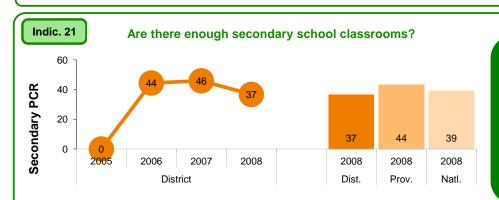
What is observed and why is it happening?



The Secondary Pupil Teacher Ratio is the average number of secondary pupils for each secondary teacher. A higher Secondary PTR means that each teacher is responsible for more pupils.

What is observed and why is it happening?

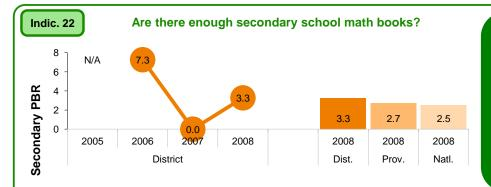
What action is required?



The Secondary Pupil Classroom Ratio is the average number of secondary pupils for each classroom. A higher Pupil Classroom Ratio means a larger number of pupils in each classroom.

What is observed and why is it happening?

What action is required?



The Secondary Pupil-Book Ratio is the number of primary pupils for each book. A higher Secondary BPR means more pupils share each book. This graph gives the BPR for Math books, but ratios for the other subjects are equally important.

What is observed and why is it happening?